Contents lists available at ScienceDirect

Data in Brief

journal homepage: www.elsevier.com/locate/dib

# Data Article

# Splitting test experimental dataset of hollow concrete blocks



# José Álvarez-Pérez, Milena Mesa-Lavista\*, Jorge H. Chávez-Gómez, Diego Cavazos-de-Lira, Bernardo T. Terán-Torres

Universidad Autónoma de Nuevo León (UANL), Facultad de Ingeniería Civil (FIC), Departamento de Estructuras, Av. Universidad, s/n CP. 66455, San Nicolás de los Garza, Nuevo León, México

#### ARTICLE INFO

Article history: Received 13 September 2021 Revised 24 November 2021 Accepted 25 November 2021 Available online 27 November 2021

Keywords: Hollow concrete blocks masonry indirect tensile strength, splitting test

## ABSTRACT

Masonry structures are widely used nowadays for their advantages like low-cost workmanship, efficiency and fast construction techniques. The compressive strength of the materials that compose masonry (block and mortar) is very important to the behavior of the system, but the tensile strength is even more significant for the standards and building codes. In this work, a dataset for indirect tensile tests of hollow concrete blocks is obtained. Splitting tests as described in ASTM C-1006-13 are applied. Two sets of blocks were tested, one with medium compressive strength and the other with high compressive strength. The first set was tested in three directions named A, B, and C; the second one was tested in two directions, A and B. The data was collected with a servo-hydraulic machine. The data is presented in tables and can be used by material researchers, as well as in numerical modeling.

> © 2021 Published by Elsevier Inc. This is an open access article under the CC BY license (http://creativecommons.org/licenses/by/4.0/)

Corresponding author(s): Milena Mesa-Lavista
E-mail address: mmesal@uanl.edu.mx (M. Mesa-Lavista).
Social media: (M. Mesa-Lavista), (B.T. Terán-Torres)

https://doi.org/10.1016/j.dib.2021.107646

2352-3409/© 2021 Published by Elsevier Inc. This is an open access article under the CC BY license (http://creativecommons.org/licenses/by/4.0/)



#### Specifications Table

Subject Civil and Structural Engineering
Specific subject area Hollow concrete blocks masonry
Type of data Table, Image and Figure
How data were acquired The tests were carried out in a servo-hydraulic machine
Data format Raw and primary processed data
Parameters for data collection The physical and mechanical parameters of blocks were obtained by measurement with caliper and the servo-hydraulic machine
Description of data collection Splitting tests were performed according to the procedures established in the ASTM C-1006-13 standard [1]. Tests were
displacement-controlled at a velocity of 4000 N/mm. This test method
produces a line load along the bed surface of the masonry unit. The
compressive load <i>P</i> , applied by bearing rods to the unit, results in
tensile stresses distributed over the height of the unit $H$ , in the split
length of the unit <i>L</i> . The splitting tensile strength $(f_{ti})$ of the specimen
is then calculated by using an equation. This test method can be
conducted with the rod oriented in either the longitudinal or the
transversal direction to the bed surface. Data reported belongs to two
sets of blocks, with medium and high compressive strength.
Data source location Institution: Universidad Autónoma de Nuevo León, Instituto de
Ingeniería Civil.
City: San Nicolás de los Garza
Town: Ciudad Universitaria
Region: Nuevo León
Country: Mexico (25°44′00.07″ N, 100°18′22.55″ W)
Data accessibility Repository name: Mendeley Data
Data identification number: Version 2, published in
Mendeley Data, 2021, DOI:10.17632/53jc9d5wcz.2
Direct URL to data: https://data.mendeley.com/datasets/53jc9d5wcz/2
Related research article Álvarez-Pérez, J. Mesa-Lavista, M. Chávez-Gómez, J.H. Fajardo-San
Miguel, G., Experimental investigation on tensile strength of hollow
concrete blocks, Materials and Structures, 54: 164 (2021).
http://doi.org/10.1617/s11527-021-01761-3

## Value of the Data

- Dataset shows the obtained values of hollow concrete blocks that have been tested under indirect tensile tests, applying the ASTM C-1006-13 standard. The dataset can be used in the investigations of the characteristics of the materials.
- The data provided can be useful for researchers studying the strength of hollow concrete blocks masonry, and for its comparison with results from compressive strength or direct tensile tests.
- The data can be used in finite element modeling as part of the constitutive model.

#### 1. Data Description

The collected data in this document is of two sets of hollow concrete blocks (HCB). The first, with medium compressive strength ( $f'_{C_n} = 11.62$  MPa over the net area), and the second set with high compressive strength ( $f'_{C_n} = 28.8$  MPa over the net area) [2]. The 1<sup>st</sup> spreadsheet form the dataset shows all the dimensions measured from the 90 tested blocks, and the strength obtained for each specimen of the first set. The measurements and results of the second set are shown in the 2<sup>nd</sup> spreadsheet, where 60 blocks were tested. The HCB, manufactured in the State of Nuevo Leon, Mexico, is of two cells and with cement and aggregate up to a size less than 10 mm. The nominal dimensions for the first set are 395 mm × 194 mm × 144 mm (length × height × thickness), while for the second set are 397 mm × 197 mm × 147 mm (length × height × thickness), which have a net to gross area ratio of about 0.57 and 0.55, respectively.

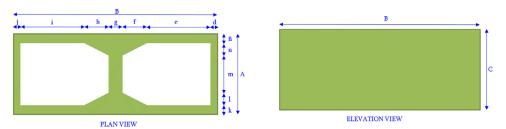
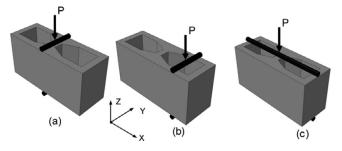


Fig. 1. Dimensions of the block with medium compressive strength.



**Fig. 2.** Splitting method. (a) In the x-direction over the gross area (Case A), (b) In the x-direction over the net area (Case C) (c) In the y-direction over the net area (Case B).

Fig. 1 shows the plan and elevation view of the HCB, and the nomenclature of each block with medium compressive strength. The dimensions of the tested blocks with medium and high compressive strength are shown in https://data.mendeley.com/datasets/53jc9d5wcz/2.

Splitting tests (Fig. 2) were performed according to the procedures established in the ASTM C-1006-13 standard [1]. The blocks with medium compressive strength were tested in the direction A, B, and C (Fig. 2), while the blocks with high compressive strength were tested in the A and B directions (Fig. 2a, and c).

Tests were displacement-controlled at a velocity of 4000 N/mm. The splitting test has its origins in the works of [3]. This test method produces a line load along the bed surface of the masonry unit. The compressive load *P*, applied by bearing rods to the unit, results in tensile stresses distributed over the height of the unit *H*, in the split length of the unit *L*. The splitting tensile strength ( $f_{ti}$ ) of the specimen is then calculated by using the equation (1) [1].

$$f_t = \frac{2P}{\pi L H} \tag{1}$$

Where:  $f_t$  is the splitting tensile strength (MPa), P is the maximum applied load (N), L is the split length (mm) and, H is the distance between the rods (mm).

This test method can be conducted with the rod oriented in either the longitudinal or the transversal direction to the bed surface. Table 1, shows the summary of the dataset obtained from the splitting tests for blocks with medium compressive strength (1<sup>st</sup> spreadsheet from the dataset).

In addition, eleven figures are available in the dataset for a better appreciation of the tests. Figures 1 to 5 from the dataset show the measurements and nomenclature of the blocks. Figures 6 to 8 from dataset show the graphics of the resume, and their data is in the 3<sup>rd</sup> spreadsheet. Finally, figures 9 to 11 show the mode of failure of the tested blocks.

#### Table 1

Summary of the tests for A, B and C specimens, with medium compressive strength.

A Specimens				B Specimens				C Specimens			
Max Load	L	Н	ft	Max Load	L	Н	ft	Max Load	L	Н	ft
(N)	(mm)	(mm)	(MPa)	(N)	(mm)	(mm)	(MPa)	(N)	(mm)	(mm)	(MPa)
34172.60	145.00	195.00	0.77	16179.80	78.29	194.60	0.68	19868.60	56.82	196.00	1.14
34535.20	145.00	195.00	0.78	8065.40	82.25	195.00	0.32	21432.60	53.19	195.00	1.32
42865.20	145.00	195.00	0.97	15444.80	77.83	194.30	0.65	17179.40	55.24	196.00	1.01
41375.60	145.00	195.00	0.93	13818.00	82.57	194.00	0.55	18914.00	56.00	195.00	1.10
48451.20	145.00	197.00	1.08	15680.00	81.65	195.00	0.63	17787.00	54.98	196.00	1.05
46226.60	145.00	195.00	1.04	16963.80	81.82	194.00	0.68	25558.40	53.35	195.00	1.56
37553.60	145.00	195.00	0.85	15797.60	78.56	196.00	0.65	23461.20	53.02	197.00	1.43
38090.50	145.00	195.00	0.86	18258.90	81.09	195.20	0.73	19891.40	54.12	196.00	1.19
38225.70	146.00	195.00	0.85	14212.60	81.16	194.90	0.57	17049.90	53.58	195.00	1.04
44297.50	145.00	195.00	1.00	19243.20	78.98	193.60	0.80	21460.20	55.93	196.00	1.25
37656.90	145.00	195.00	0.85	10354.10	81.06	193.50	0.42	11958.80	55.87	196.00	0.70
40080.60	145.00	195.00	0.90	19649.10	82.94	195.20	0.77	22909.40	55.49	196.00	1.34
40125.20	144.00	196.00	0.91	15714.60	81.38	193.80	0.63	12265.20	53.64	195.00	0.75
42687.40	144.00	195.00	0.97	14604.50	80.37	195.00	0.59	13670.30	54.54	195.00	0.82
30090.80	145.00	196.00	0.67	21580.30	80.05	194.80	0.88	26325.60	53.36	197.00	1.59
31256.60	144.00	194.00	0.71	12438.40	81.40	193.50	0.50	17016.60	55.36	194.00	1.01
50169.40	147.00	196.00	1.11	12646.50	80.08	193.50	0.52	21107.90	53.92	196.00	1.27
37036.90	145.00	195.00	0.83	16227.40	80.29	194.60	0.66	11432.70	54.40	196.00	0.68
31379.40	146.00	196.00	0.70	17401.60	80.44	194.50	0.71	13661.20	53.68	196.00	0.83
44850.70	144.00	196.00	1.01	15521.30	81.29	193.20	0.63	16413.70	53.15	195.00	1.01
37533.50	145.00	194.00	0.85	16362.10	80.35	195.60	0.66	12490.30	54.32	194.00	0.75
36472.60	146.00	196.00	0.81	15438.40	80.48	194.00	0.63	14592.90	54.66	195.00	0.87
47736.30	146.00	194.00	1.07	17866.30	81.71	193.80	0.72	12376.60	53.80	195.00	0.75
34302.40	145.00	196.00	0.77	13831.90	81.86	195.10	0.55	17742.40	55.72	196.00	1.03
29117.80	146.00	196.00	0.65	12874.80	78.35	194.80	0.54	16614.70	55.18	196.00	0.98
33929.10	144.00	196.00	0.77	14537.00	79.61	194.50	0.60	18063.30	54.00	196.00	1.09
40111.40	144.00	196.00	0.90	15687.00	80.06	195.80	0.64	16629.70	54.28	194.00	1.01
36297.30	144.00	196.00	0.82	13135.90	81.07	195.00	0.53	16237.40	54.72	195.00	0.97
33827.20	144.00	194.00	0.77	11009.50	80.62	194.20	0.45	31793.30	55.01	194.00	1.90
45538.50	145.00	194.00	1.03	12244.80	81.20	193.90	0.50	24762.40	55.70	195.00	1.45

#### 2. Experimental Design, Materials and Methods

For testing the blocks with medium compressive strength, 120 blocks were randomly selected from the same batch within the same block production. First, 30 blocks were subjected to the compression test to determine their compressive strength. The other 90 blocks were separated for testing in the splitting tests. For testing the blocks with high compressive strength, 90 blocks were randomly selected from another batch of blocks. Like the first set, 30 blocks were reserved for the compression test.

In this work, the splitting test was carried out applying the ASTM – C-1006-13 standard [1]. The tests were performed in different directions:

- For blocks with medium compressive strength, 30 HCB in the A direction (Fig. 3), 30 HCB in the B direction (Fig. 4), and 30 HCB in the C direction (Fig. 5) were tested. The C direction is a variation of the ASTM test, carried out by [4,5].
- For blocks with high compressive strength, only 30 HCB in the A direction (Fig. 3), and 30 HCB in the B direction (Fig. 4) were tested.



Fig. 3. Splitting tests in the A direction.




Fig. 4. Splitting tests in the B direction.




Fig. 5. Splitting tests in the C direction.

## **Ethics Statement**

No ethical issues are associated with this work.

# **CRediT** Author Statement

**José Álvarez-Pérez:** Conceptualization, Methodology, Writing – Original Draft; **Milena Mesa-Lavista:** Supervision, Data Curation, Writing – original draft; **Jorge H. Chávez-Gómez:** Resources, Funding acquisition, Writing – review & editing; **Diego Cavazos-de-Lira:** Data Curation, Writing – review & editing; **Bernardo T. Terán-Torres:** Methodology, Writing – review & editing

#### **Declaration of Competing Interest**

The authors declare that they have no known competing financial interests or personal relationships that have or could be perceived to have influenced the work reported in this article.

#### Acknowledgments

This investigation is part of the research project "Masonry of Hollow Concrete Blocks in Monterrey, Mexico" and is supported by the Structural Engineering Department of the Faculty of Civil Engineering of the UANL, also by PRODEP: 511-6/2019-10151 (Programa para el Desarrollo Profesional Docente), and PAICYT: IT135020 (Programa de Apoyo a la Investigación Científica y Tecnológica).

#### **Supplementary Materials**

Supplementary full data associated with this article can be found in the online version at https://data.mendeley.com/datasets/53jc9d5wcz/2.

#### References

- [1] ASTM-C-1006, "Standard Test Method for Splitting Tensile Strength of Masonry Units", editorial ASTM, 2013, p. 3.
- [2] J. Álvarez-Pérez, M. Mesa-Lavista, J.H. Chávez-Gómez, G. Fajardo-San Miguel, Experimental investigation on tensile strength of hollow concrete blocks, Materials and Structures 54 (2021) http://doi.org/10.1617/s11527-021-01761-3.
- J.D. Davies, D.K. Bose, Stress Distribution in Splitting Test, ACI Structural Journal 65 (1968) 662–669 https://www. concrete.org/publications/internationalconcreteabstractsportal/m/details/id/7504.
- [4] C.S. Barbosa, J.B. Hanai, Strength and deformability of hollow concrete blocks: correlation of block and cylindrical sample test results, Revista IBRACON de estruturas e materiais 2 (2009) 85–99 http://www.scielo.br/pdf/riem/v2n1/ 05.pdf.
- [5] M. Bolhassani, A.A. Hamid, and F.L. Moon, "Enhancement of lateral in-plane capacity of partially grouted concrete masonry shear walls," *Engineering Structures*, vol. 108, (2016) pp. 59-76, Published 1 February 2016 https://doi.org/ 10.1016/j.engstruct.2015.11.017.